# Design of a wideband balanced waveguide HEB mixer employing a GaN buffer-layer for the 1-1.5 THz band

S. Krause<sup>\*</sup>, D. Meledin, V. Desmaris, V. Belitsky

Group for Advanced Receiver Development, Chalmers University of Technology, SE-41296, Gothenburg, Sweden

\*Contact: sascha.krause@chalmers.se

Abstract— We present the design and implementation of a wideband balanced waveguide NbN HEB mixer employing a GaN substrate in the frequency range of 1 - 1.5 THz.

The balanced receiver scheme consisting of a 90° RF hybrid, a pair of NbN phonon-cooled HEB mixers and a 180° IF hybrid has major advantages over the single-ended configuration. The 3 dB RF hybrid is employed to couple the RF and LO signal into the HEBs, and allows for the efficient use of available LO power.

Furthermore, the usually small IF bandwidth of phonon-cooled NbN HEB mixers has been addressed by employing a GaN substrate instead of a conventional substrate, e.g., Si or quartz. It has recently been shown that using GaN substrate reduces the escape time of phonons from NbN bridge to the substrate and thus, prospectively enhances the overall cooling rate of hot electrons and yielding higher IF bandwidth. The mixer housing is implemented in a back-end configuration and has been fabricated by means of a micro-machining method, providing excellent control of the dimensions and smoothness of the allmetal waveguide components. The expected RF performance of the proposed HEB design as well as its fabrication and DC characterization are presented.

#### INTRODUCTION

Heterodyne instruments for high-resolution spectroscopy at the terahertz frequency range primarily employ Hot Electron Bolometer (HEB) mixers [1], [2] due to their superior sensitivity and low local oscillator power requirement when compared to the competing Schottky and SIS mixers. Despite the strong absorption by water vapor of the incident THz radiation, it is possible to observe from the ground in three frequency windows in the band of 1-1.5 THz containing several important CO transition lines [3]. In order to resolve faint signals that are embedded in the noise floor, longer integration intervals during the observations are needed, which are limited by the characteristic Allan time of the receiver [2]. Moreover, the demand for a wide IF bandwidth is paramount for the efficient use of valuable observation time as well as for the study of distant objects with strong spectral line broadening.

The working principle of hot electron bolometer relies on the thermal energy exchange between "hot" electrons in the NbN film and the underlying substrate [4]. Thus, the IF bandwidth of receivers in operation is limited to typically 3-4 GHz for NbN based HEB mixers using a conventional substrate such as Si [5], [6], SiN [7], quartz [8] or sapphire [9]. The employment of buffer-layers such as MgO [10], [8] and SiC [11] were found to promote the epitaxial growth of NbN. Moreover, it has recently been shown that also the use of the hexagonal GaN [12], [13], [14] allows for high-quality singlecrystal NbN films with improved superconducting properties and enhanced phonon transparency to the substrate, which is considered responsible for the relative small IF bandwidth [9]. This study investigates the possibility of using this promising buffer-layer to be used in waveguide based NbN HEBs with prospectively increased IF bandwidth and low noise performance. The proposed wideband design was realized and all components fabricated and characterized.

## MIXER DESIGN

The balanced receiver scheme consists of a  $90^{\circ}$  RF hybrid, a pair of HEB mixers with similar IV characteristics and a  $180^{\circ}$  IF hybrid, whereas one port is used to combine the resulting IF output of the mixers and the other to terminate the difference signal, in fact suppressing the LO AM noise and yielding higher receiver stability [2]. Despite the higher level of complexity, the major advantage is that all available LO power can be used as in contrast to a beam splitter for LO and RF combination.

The full-metal RF hybrid, waveguides and mixer block were manufactured using a micromachining technique were resist is used as a sacrificial mold [15]. This technique provides excellent surface accuracy of below 15 nm and fulfils the high demands for THz waveguide components [16].

## A. Fullwave 3D simulation

The mixer design was optimized in the 3D fullwave FEM simulator HFSS in the frequency band between 900 GHz to 1600 GHz. Particular emphasis was put on a wideband design

that would be able to cover 3 important frequency windows with a single receiver. The HEB impedance was assumed to be 90 Ohm and the E-probe was optimized accordingly to provide proper matching in the band of interest as illustrated in Fig. 1.

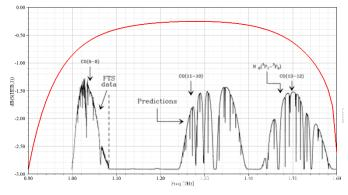


Fig. 1: Important absorption lines in three windows between 1 and 1.5 THz. The red curve presents the expected coupling (S21) to the HEB bridge. The Eprobe was optimized for a real impedance of 90 Ohm.

In order to facilitate the crucial alignment of the mixer chip, so called alignment notches were added to each side of the probe and should be used as an optical guide as well as limiting the maximum misalignment of the mixer chip inside the waveguide. Simulation indicates, as presented in Fig. 2, that the frequency band of 1.05-1.5 THz still can be covered even in the worst alignment scenario.

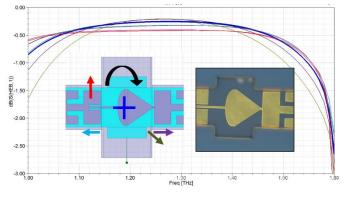


Fig. 2: Worst case misalignment scenarios and their effect on coupling efficiency. The frequency band from 1.05 to 1.5 THz can still be covered even in the most unfavourable misalignment.

#### B. Fabrication

The fabrication of HEBs used for waveguide based applications is in general more challenging than for its quasioptical counterpart, as the mixer chip eventually needs to be thinned down to be placed inside the waveguide without electrically loading it too much. This also implies that the NbN film with thickness of a few nanometer is at a higher risk of degradation. Thus, it is important to use high quality films exhibiting high critical temperature. We have grown epitaxial films with 4.5 nm thickness onto GaN buffer-layer with Tc of 12.5 K using reactive DC magnetron sputtering in an nitrogen/argon atmosphere at elevated temperatures.

E-beam lithography has been employed to define the RF structure as well as the bolometer and contact pads with great accuracy. All HEB chips have been characterized in an RT

measurement prior to shaping the GaN membrane and crucial thinning down steps in order to track eventual degradation. A photoresist was used as an etch mask to pattern the 5.5  $\mu$ m thin GaN buffer-layer into long membranes with the described alignment notches. In order to separate the devices from the remaining wafer, the bulk Si was removed from the backside by dry etching in SF6 chemistry. Subsequently, the mixer chips were placed in the mixer housing, carefully aligned and electrically contacted with a conductive adhesive [17], [2].

# **RESULTS AND DISCUSSION**

The electrical characterization of the HEB bridges revealed that the critical temperature of bolometers with bridge length as small as 200 nm shows very little degradation compared to the unprocessed NbN film. Moreover, they exhibited excellent uniformity both in their critical temperature and resistance.

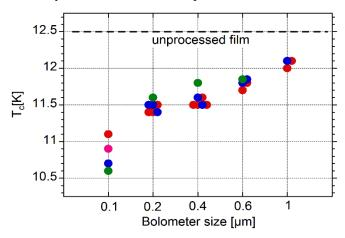


Fig. 3: Electrical characterization of the HEBs with different bridge dimensions in comparison with the unprocessed film prior patterning and thinning down of the membranes.

The separated HEBs were sorted, identified and subsequently placed inside the waveguide channel. The inspection under the SEM revealed the high quality of the mixer chips and compliance of the dimension of the RF structure to the designed values. An enlarged view on the Eprobe and RF structure as well as the alignment of the entire chip can be seen in Fig. 4.




Fig. 4: SEM image of the aligned HEB mixer chip with electrical contacts and the enlarged view onto the E-probe and high impedance line for providing the DC bias.

The illustrated HEB mixer was cooled down in a cryostat to 4K and its critical current re-measured and compared to the values obtained before patterning the chip membrane. As depicted in Fig. 5, the critical current is almost identical and amounts to 135  $\mu$ A for a device with 200 nm and 95 Ohm normal state resistance. The difference of the IV response beyond the critical current is due to different bias circuits.

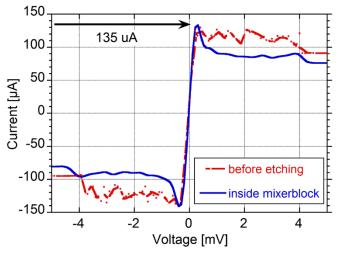


Fig. 5: IV curves of one particular HEB mixer with 200 nm bridge length before the membrane patterning and after patterning and mounting inside the waveguide channel. The critical current does not show any degradation

#### CONCLUSION

It was presented the design, implementation and first DC characterization of a wideband balanced waveguide NbN HEB mixer using a GaN buffer-layer. The latter is believed to increase the IF bandwidth as recent studies predict. The optimized E-probe and high-impedance line enable the wideband operation from approximately 1 to 1.6 THz, thus

covering important absorptions lines in 3 different atmospheric windows with a single HEB mixer. Moreover, the balanced receiver schemes features higher stability associated with longer Van Allen times and replaces the inefficient beam splitter with a 90 degree RF hybrid. The fabrication of the presented design was successfully done with only very little degradation of NbN's critical temperature from 12.5 K of the unprocessed film to 11.5 K for a HEB mixer with 200 nm bridge length. DC measurements have proven that even the most crucial process steps such as the GaN patterning and removal of bulk Si from the backside of the chip did not deteriorate the critical current of the HEB mixer.

Further studies will be focusing on an extended RF characterization including noise temperature and bandwidth measurements.

#### REFERENCES

- D. Leisawitz, "Scientific motivationand technology requirements for the SPIRIT and SPECS farinfrared/submillimeter space interferometers," *Proc. SPIE*, vol. 4013, pp. 36-46, 2000.
- [2] D. Meledin, A. Pavolotsky, V. Desmaris, I. Lapkin, C. Risacher, V. Perez, D. Henke, O. Nyström, E. Sundin, D. Dochev, M. Pantaleev, M. Fredrixon, M. Strandberg, B. Voronov, G. Gol'tsman and V. Belitsky, "A 1.3-THz Balanced Waveguide HEB Mixer for the APEX Telescope," *IEEE Transactions on Microwave Theory and Techniques, vol. 57, no. 1,* 2009.
- [3] J. Pardo, E. Serabyn and J. Cernicharo, "Submillimeter atmospheric transmission measurements on mauna kea during extremely dry El Nino conditions: Implications for broadband opacity contributions," *J. Quant. Spectrosc. Radiat. Transf.*, vol. 68, pp. 419-433, 2001.
- [4] E. Gershenzon, G. Gol'tsman, I. Gogidze, A. Elant'ev, B. Karasik and A. Semenov, "Millimeter and submillimeter range mixer based on electronic heating of superconducting films in the resistive state," *Sov. Phys. Superconductivity*, vol. 3, p. 1582, 1990.
- [5] K. Il'in, I. Milostnaya, A. Verevkin, G. Gol'tsman, E. Gershenzon and R. Sobolewski, "Picosecond hot-electron energy relaxation in NbN superconducting photodetectors," *Applied Physics Letter*, vol. 76, no. 19, 2000.
- [6] P. Pütz, D. Büchel, K. Jacobs, M. Schultz, C. E. Honingh and J. Stutzki, "Waveguide hot electron bolometer mixer development for upGREAT," in 39th International Conference on Infrared, Millimeter, and Terahertz waves (IRMMW-THz), Tucson, AZ, 2014.
- [7] S. Cherednichenko, V. Drakinskiy, J. Baubert, J. M. Krieg, B. Voronov, G. Gol'tsman and V. Desmaris, "Gain bandwidth of NbN hot-electron bolometer terahertz mixers on 1.5 μm Si3N4/SiO2 membranes," *Journal of Applied Physics*, vol. 101, no. 6, p. 124508, 2007.
- [8] D. Meledin, E. Tong, R. Blundell, N. Kaurova, K. Smirnov, B. Voronov and G. Gol'tsman, "Study of the IF Bandwidth of NbN HEB Mixers," *Applied Superconductivity*, vol. 13, no. 2, pp. 164-167, 2003.
- [9] J. Kooi, J. Baselmans, M. Hajenius, J. Gao, T. Klapwijk, P. Dieleman, A. Baryshev and G. de Lange, "IF Impedance and Mixer Gain of NbN Hot-Electron Bolometers," *Journal of Applied Physics*, vol. 101, p. 044511, 2007.
- [10] S. Miki, Y. Uzawa, A. Kawakami and Z. Wang, "IF bandwidth

and Noise Temperature Measurements of NbN HEB Mixers on MgO Substrates," *Applied Superconductivity*, vol. 11, no. 1, p. 175, 2001.

- [11] D. Dochev, V. Desmaris, A. Pavolotsky, D. Meledin, Z. Lai, A. Henry, E. Janzen, E. Pippel, J. Woltersdorf and V. Belitsky, "Growth and characterization of epitaxial ultra-thin NbN films on 3C-SiC/Si substrates for terahertz applications," *Supercond. Sci. Technol.*, 2011.
- [12] S. Krause, D. Meledin, V. Desmaris, A. Pavolotsky, V. Belitsky, M. Rudzinski and E. Pippel, "Epitaxial growth of ulta-thin NbN films on AlxGa1-xN buffer-layers," *Supercond. Sci. Technol.*, pp. vol. 27, no. 6, Apr 2014.
- [13] S. Krause, V. Afanas'ev, V. Desmaris, D. Meledin, A. Pavolotsky, V. Belitsky, A. Lubenschenko, A. Batrakov, M. Rudzinski and E. Pippel, "Ambient temperature growth of mono- and polycrystalline NbN nanofilms and their surface and composition analysis," *Applied Superconductivity*, 2016.
- [14] S. Krause, V. Mityashkin, S. Antipov, G. Gol'tsman, D. Meledin, V. Desmaris, V. Belitsky and M. Rudzinski, "Reduction of Phonon Escape Time for NbN Hot Electron Bolometers by Using a GaN Buffer Layers," *IEEE Transactions* on Terahertz Science and Technology, 2017.
- [15] V. Desmaris, D. Meledin, A. Pavolotsky, R. Monje and V. Belitsky, "All-metal micromachining for the fabrication of submillimetre and THz waveguide components and circuits," *Journal of Micromechanics and Microengineering*, vol. 18, no. 9, p. 095004, 2008.
- [16] V. Desmaris, D. Meledin, D. Dochev, A. Pavolotsky and V. Belitsky, "Terahertz components packaging using integrated waveguide technology," *IEEE MTT-S International Microwave Workshop on Millimeter Wave Integration Technologies*, no. 2011, pp. 81-84, 2011.
- [17] D. Dochev, V. Desmaris, A. Pavolotsky, D. Meledin and V. Belitsky, "A Technology Demonstrator for 1.6-2 THz Waveguide HEB Receiver with a Novel Mixer Layout," *Journal* of Infrared, Millimeter and Terahertz Waves, vol. 32, p. 451, 2011.
- [18] S. Cherednichenko, V. Drakinskiy, T. Berg, P. Khosropanah and

E. Kollberg, "Hot-electron bolometer terahertz mixers for the Herschel Space Observatory," *Review of Scientific Instruments*, vol. 79, p. 034501, 2008.

- [19] S. B. Kaplan, "Acoustic Matching of Superconducting Films to Substrates," *Journal of Low Temperature Physics*, vol. 37, pp. 343-364, 1979.
- [20] R. Nebosis, A. Semenov, Y. Gousev and K. Renk, "Analysis of a Superconducting Hot-Electron Bolometer Mixer: Theory and Comparison with Experiment," 7th International Symposium on Space and Terahertz Technology, 1996.
- [21] K. Ilin, R. Schneider, D. Gerthsen, A. Engel, H. Bartolf, A. Schilling, A. Semenov, H.-W. Huebers, B. Freitag and M. Siegel, "Ultra-thin NbN films on Si: crystalline and superconducting," *Journal of Physics: Conference Series*, vol. 97, p. 012045, 2008.
- [22] J. Gao, M. Hajenius, F. Tichelaar, T. Klapwijk, B. Voronov, E. Grishin, G. Gol'tsman, C. Zorman and M. Mehregany, "Monocrystalline NbN nanofilms on a 3C-SiC/Si substrate," *Applied Physics Letters*, vol. 91, p. 062504, 2007.
- [23] H. Rashid, D. Meledin, V. Desmaris, A. Pavolotsky and V. Belitsky, "Superconducting 4-8 GHz Hybrid Assembly for 2SB Cryogenic THz Receivers," *IEEE Transactionson Terahertz Science and Technology*, vol. 4, no. 2, pp. 193-200, 2014.
- [24] I. K., M. Lindgren, M. Currie, A. Semenov, G. Gol'tsman and R. Sobolewski, "Picosecond hot-electron energy relaxation in NbN superconducting photodetectors," *Applied Physics Leters*, vol. 76, no. 19, 2000.