

Review

Let's Talk about MOFs—Topology and Terminology of Metal-Organic Frameworks and Why We Need Them

Lars Öhrström

Institutionen för Kemi-och Kemiteknik, Chalmers Tekniska Högskola, SE-412 96 Gothenburg, Sweden; E-Mail: ohrstrom@chalmers.se; Tel.: +46-31-772-2871

Academic Editor: Lan Li

Received: 30 November 2014 / Accepted: 7 February 2015 / Published: 16 February 2015

Abstract: Recent IUPAC (The International Union for Pure and Applied Chemistry) recommendations on the terminology of metal-organic frameworks are reviewed and the background to a proposed topology classification is discussed. The various numerical designators such as point symbols, vertex symbols and transitivity are also explained and their importance elucidated.

Keywords: metal-organic framework; coordination polymer; coordination network; topology; point symbol; vertex symbol; transitivity, dual net, interpenetration

1. Introduction

Terminology, and especially nomenclature, is sometimes frowned upon and regarded as hurdles rather helpers, probably because one needs to follow rules; perhaps not the practicing academic scientist's best discipline.

While ill conceived and unnecessarily restrictive rules may indeed be hurdles, well-formulated nomenclature and terminology, thought through with a view to the past, careful considerations of the present, and a clairvoyant eye on the future, are indeed of immense value both to scientific and economic development. One could for example note that IUPAC, the International Union for Pure and Applied Chemistry, was founded in 1919 just because international trade and immaterial rights needed a consistent and international vocabulary [1], and today cross border legislation such as the European Union's REACH (Registration, Evaluation, Authorisation and Restriction of Chemicals) is another prime example of this need.

It stands to reason that a field with such wide reaching aspirations for its practical applications as Metal-Organic Frameworks, or its more specialized subgroup Porous Coordination Polymers, need to have an adequate nomenclature and terminology [2,3].

2. Terminology—General Classification

Terminology deals with all technical vocabulary excluding names of individual compounds. We will first discuss the name of the class of compounds colloquially known as “MOFs” (pronounced *moffs*) then go on to deal with more detailed descriptions of different MOFs in the next section.

2.1. Controversy of Metal-Organic Framework versus Coordination Polymer

This controversy can approximately be described as arising from different groups having different preconceptions of chemical bonding, specifically scientist with a solid state background, perhaps in zeolites, *versus* chemist predominantly practicing coordination chemistry. The more or less amicable arguments between the groups have been described and analyzed elsewhere [2,4], and did not reach the same magnitude as for example the controversy regarding gallium-gallium triple bonds in the late 1990s [5]. A consensus of an IUPAC expert group assembled in 2009 was given in the 2013 IUPAC recommendations on Terminology of Metal-Organic Frameworks and Coordination Polymers [6].

2.2. Definitions in the IUPAC 2013 Recommendations

We reiterate here the main recommendations [6]:

Definition of Coordination Polymer: “A coordination compound with repeating coordination entities extending in 1, 2 or 3 dimensions.”

Definition of Coordination Network: “A coordination compound extending, through repeating coordination entities, in 1 dimension, but with cross-links between two or more individual chains, loops or spiro-links, or a coordination compound extending through repeating coordination entities in 2 or 3 dimensions.”

Definition of Metal-Organic Framework: “A Metal-Organic Framework, abbreviated to MOF, is a Coordination Network with organic ligands containing potential voids.”

3. The IUPAC 2013 Recommendations Concerning Nets and Network Topologies

We first note that: “The use of topology and topology descriptors to enhance the description of crystal structures of MOFs and 3D-coordination polymers is strongly recommended” [6]. We then need to discuss briefly what topology and topology descriptors are and what makes them so essential in the MOF area that IUPAC strongly recommends their use.

3.1. Topology

A topology is invariant to bending, stretching and squeezing, but not to bond breaking and the concept of network topology is thus perfectly adapted to describe MOFs [7] as well as a number of other types of crystalline systems [8–10]. Network topology can in fact be regarded as a natural extension of the concept of stereoisomers such as *E*, *Z*, *cis*, *trans*, *fac*, and *mer* for molecular compounds and used in the

same natural way. The suggested procedure for network topologies is to use the three letter codes from the Reticular Chemistry Structure Resource, RCSR, which we here will print in small letters and bold.

As soon as we get into particulates in organic chemistry we need to specify if an alkene is *E* or *Z*, and it should be self evident that we in the same way need to know if a 4-connected network has the diamond (**dia**), quartz (**qtz**) or any other topology, see Figure 1.

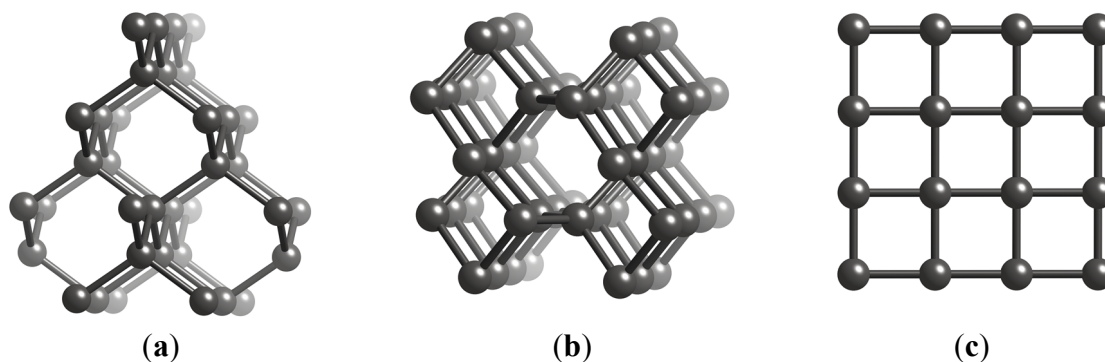


Figure 1. Network topologies with four-connected branching points or vertices: (a) The **dia**-net based on the diamond structure; (b) The chiral **qtz**-net based on the quartz structure; (c) The 2D **sql**-net.

Every different network topology thus has its own arrangement of bonds and there exist of course an infinite number of such networks. Luckily though, only a handful of these occur with any regularity and you would normally find your network in the RCSR which list all the most common topologies and where you can download or copy the crystallographic parameters for each net [11–13].

For all but the most common, such as the **dia**-net or the six-connected net based on primitive cubic packing, the **pcu**-net in for example MOF-5, it is recommended to use freely available software. Two of these systems are continually updated, SYSTRE [14] that will give you the topology once you have decided about vertices and connectivity from your structure, and TOPOS [15,16] that have the possibility of a custom or a fully automated determination of the network topology as well as a complete structure analysis module.

There are many reasons to use network analysis besides that the firm IUPAC recommendations have been communicated to journal editors throughout the world. These have been elaborated elsewhere [9], but the four main selling points are:

- (1) Understand the structure of the materials you have prepared;
- (2) Compare your results to materials others have made;
- (3) Make your scientific communication more efficient;
- (4) Truly make something new by design.

Under point four we may also add that once you have made your design the topology can in fact help you solving the crystal structure if you need to rely on powder diffraction data [17].

Basically this is all you need to know, but it is good to have some idea of how we differentiate between the topologies, so I will here give you a brief idea of what these software packages do.

3.2. Topology Descriptors: The Point Symbol

The descriptor we can most easily inspect is the ring [18] size. We can count how many nodes in the network it takes to bring us back to our starting point via the shortest route. Just by inspection it is easy to discover four-rings, but already to differentiate between seven- and eight-rings becomes somewhat less obvious.

However, this is but a crude way and will give the same result for the **dia** and the **qtz** net in Figure 1, they both have six-rings as the shortest ring. So then we can make the concept a bit more detailed and instead count all the shortest rings emanating from a vertex via the different links that it has, giving us three numbers for a three-connected vertex, six for a four-connected vertex and so on. This is a more useful code called the point symbol [19], and is written with the ring sizes in ascending order with the number of rings in superscript.

Using this concept we can now differentiate between the **dia**- and the **qtz**-net as the former has point symbol 6^6 and the latter point symbol $6^4 8^2$.

3.3. Topology Descriptors: The Vertex Symbol

Sometime this will not be enough, for example the most symmetric of the three-connected nets, the chiral **srs**-net, and the non-chiral **ths**-net both have the point symbol 10^3 . We can then extend the concept and for each pair of links sticking out from a vertex calculate how many different ways we can construct these shortest rings. For a diamond net there are for example two different six-rings connecting each pair of links. This we call the vertex symbol [19], and we write this with subscripts for the number of possibilities and with multiplication dots in between each symbol. For **srs** we get $10_5 \cdot 10_5 \cdot 10_5$ and for **ths** $10_2 \cdot 10_4 \cdot 10_4$.

3.4. Topology Descriptors: The Coordination Sequence

There exists a very rare allotrope of carbon called lonsdaleite, a diamond twin that is hexagonal rather than cubic. Although its existence has recently been questioned [20], the corresponding **lon**-net is very real and has identical point and vertex symbols as the **dia**-net, 6^6 and $6_2 \cdot 6_2 \cdot 6_2 \cdot 6_2 \cdot 6_2 \cdot 6_2$ respectively, so how can we differentiate between them? The structural difference is that some of the six-rings are in boat rather than chair conformation, so that for clear cut cases, where the network of your structure is close to the ideal (most symmetric) form of one of the two nets they are quite easy to distinguish. But we need something we can compute and so turn to the coordination sequence which simply means that we grow the network from one point to its nearest neighbors and count how many these are. For the first point in a four-connected net these are obviously four, but for subsequent growth generations it gets complicated. Usually one computes these up to the 10th generation, sum up including generation 0, and report this as the *td10* value. For the **dia**- and **lon**-nets this gives:

$$\text{dia: } 1 + 4 + 12 + 24 + 42 + 64 + 92 + 124 + 162 + 204 + 252 = 981$$

$$\text{lon: } 1 + 4 + 12 + 25 + 44 + 67 + 96 + 130 + 170 + 214 + 264 = 1027$$

In this way it is possible to computationally differentiate between the two, and most other nets that have identical point symbols. Topologies that have the same point symbol, vertex symbol and where the

coordination sequence sums up to the same value in the 10th generation are in fact very rare, the pair of three- and six-connected nets **edq** and **cdj** being one such exception [21].

4. A Measure of Complexity: Transitivity and Genus

We now move to a different but useful concept, which is the transitivity of a net [21,22]. If we use nets as blueprints for MOFs then it would be good to have a measure, other than statistics from known structures, of how complex a network is. This because nature seem to have a strong preference for high symmetry solutions and simplicity, and if we specifically want to make something it is good to know exactly how complex the net is, so that we perhaps can take account for this in our synthetic strategy and not just mix, stir, and hope.

The pqrs Numbers, the Transitivity Symbol

There are two natural ways to describe the complexity of a net, the number of symmetry independent vertices and the number of different links between them, the lower these numbers the simpler the net. On the more abstract side there is the topology descriptor called *genus* that, with an oversimplification, can be related to the number of holes in a 3D body (a sphere or ellipsoid has $g = 0$, a torus $g = 1$, the **dia**-net $g = 3$).

In between these levels of abstraction we have a set of numbers, *pqrs*, called the *transitivity* of the net. This approach is based on nets as tilings and was suggested by O. Delgado-Friedrich *et al.* in 1999 and elaborated by O. Delgado-Friedrich M. O’Keeffe and O. M. Yaghi in subsequent years [23–26].

The transitivity is based on using the shortest rings in the net to construct polyhedra (the 3D-tiles) that completely fills space. If we do this, four parameters emerge that describe the tiling, the number of vertices (*p*); the number of edges or links (*q*); the number of faces (*r*); and the number of tiles (*s*), see Figure 2. This set of numbers now describes the complexity of the net, and they are independent of the type of connectivity at each node and the size of the rings formed.

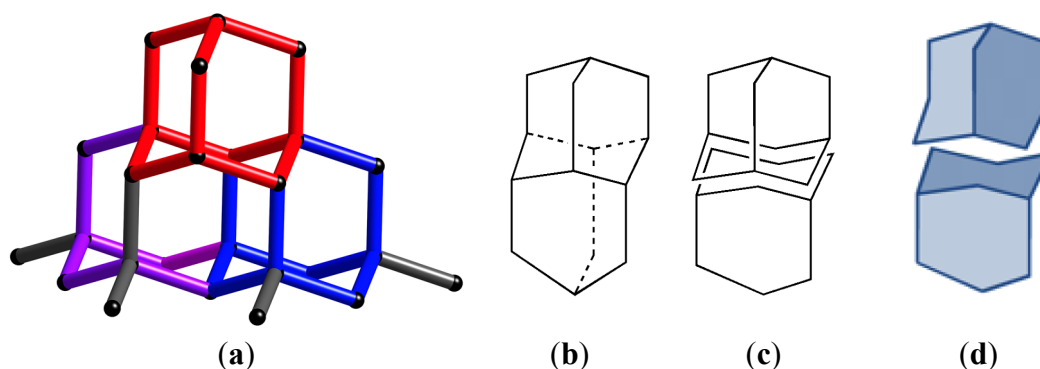


Figure 2. (a) Fragment of the diamond net (**dia**). Different tiles marked in red, purple and blue. (b) Framework of two tiles; (c) Framework of two tiles separated; (d) Two tiles separated. This net has only one type of vertex (*p*), one type of edge (*q*) one type of face (*r*) and one type of tile (*s*), so it has the transitivity 1111.

It has been shown that there are only five nets with transitivity 1111, called the *regular nets* [25], these are the 3-connected **srs**-net, the 4-connected **nbo**- and **dia**-nets, the 6-connected **pcu**-net, and the 8-connected

bcu-net. These five are in some sense the extended network analogues of the platonic bodies, the five polyhedra built from one kind of face and one kind of vertex.

It has been proposed to name other different classes of 3D-nets in descending order of symmetry in the following way [25,26]: *quasiregular nets* having the transitivity 1112 (there appear to be only one of these, **fcu**) and *semiregular nets* having the transitivity 11rs.

5. The Space within, Dual Nets and Interpenetration

5.1. Dual Nets

MOFs are often of interest because of the space inside them, and this can also be classified in terms of topology. To describe this potentially void space we can insert new vertices in the centres of the tiles just described and connect these new vertices through new edges passing through the face shared by the two vertices. This new net we call the dual of the first net, and if the new net is identical to the first (have the same tiling) we say that this net is self-dual [27]. It is not self-evident, but quite easy to prove, that the dual of a net with transitivity *pqrs*, has the transitivity *srqp*. The concept of duals nets is illustrated in Figure 3.

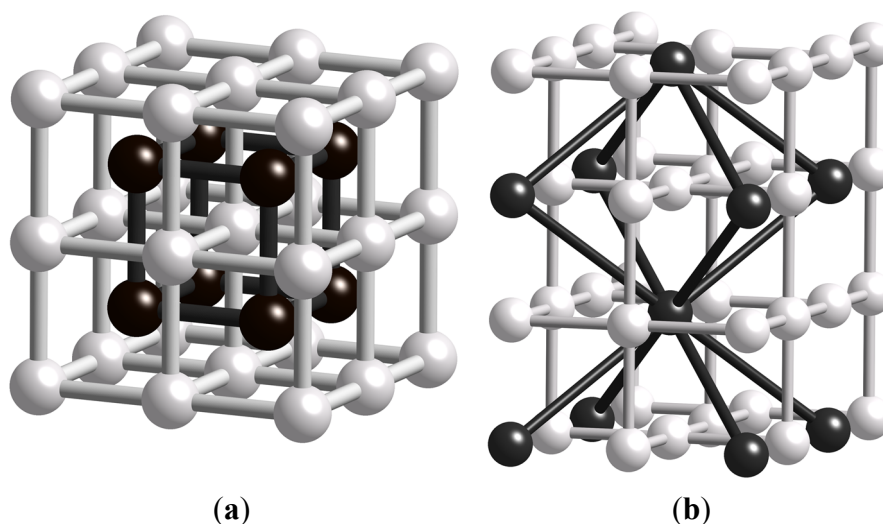


Figure 3. (a) The **pcu** net transitivity 1111 with its dual net that is an identical **pcu** net (self-dual); (b) The **nbo** net in white, transitivity 1111, with its dual the **bcu** net, also with transitivity 1111. Thus an identical net can easily interpenetrate the **pcu** net, while this possibility is not obvious for **nbo** or **bcu**.

5.2. Interpenetration

The empty space described by the dual nets can often accommodate one or more additional networks, a phenomenon called interpenetration. This was recognized in early work on coordination polymers [28] and the first attempts at classification were made by Batten *et al.* [29,30]. More recent terminology and nomenclature have been proposed by Proserpio and co-workers based on whether the nets are related by translation, symmetry operations or both. Blatov *et al.* have also surveyed metal-organic and inorganic 3D networks in the CSD [31].

It should be noted that the description of the interpenetration of 3D-nets is rather straight forward while the possible relations between interpenetrating 2D-nets is much more complex [32–34].

It is probably obvious that some nets will be easier to interpenetrate than others, even if it is not proven that self-dual nets actually have a higher ration of interpenetration than other nets [8], so this is a major concern when designing MOFs.

6. Conclusions

The various numerical designators of 3D-nets such as point symbols, vertex symbols and transitivity contain important information for the MOF designer and the three-letter codes from the Reticular Chemistry Structure Resource, RCSR are vital in communicating and discussing MOF structures.

Acknowledgments

I thank Chalmers Tekniska Högskola for funding.

Conflicts of Interest

The author declares no conflict of interest.

Appendix

The abstract picture displays a topological analysis of a Cu₄O₄-cubane based MOF forming a **dia**-net [35].

References and Notes

1. The International Union of Pure and Applied Chemistry (IUPAC). Available online: <http://www.iupac.org/> (accessed on 30 November 2014).
2. Batten, S.R.; Champness, N.R.; Chen, X.M.; Garcia-Martinez, J.; Kitagawa, S.; Öhrström, L.; O’Keeffe, M.; Suh, M.P.; Reedijk, J. Coordination polymers, metal-organic frameworks and the need for terminology guidelines. *CrystEngComm* **2012**, *14*, 3001–3004.
3. Öhrström, L. Coordination Polymers and Metal Organic Frameworks: Terminology and Nomenclature Guidelines. *Chem. Int.* **2010**, Available online: http://www.iupac.org/publications/ci/2010/3201/pp1_2009-012-2-200.html (accessed on 30 November 2014).
4. Drahl, C. Confusion over scientific nomenclature is par for the chemistry course. *Chem. Eng. News* **2014**, *92*, 28–29.
5. Dagani, R. Gallium “triple bonds” under fire. *Chem. Eng. News* **1998**, *76*, 31–35.
6. Batten, S.R.; Champness, N.R.; Chen, X.M.; Garcia-Martinez, J.; Kitagawa, S.; Öhrström, L.; O’Keeffe, M.; Suh, M.P.; Reedijk, J. Terminology of metal-organic frameworks and coordination polymers (IUPAC recommendations 2013). *Pure Appl. Chem.* **2013**, *85*, 1715–1724.
7. Ockwig, N.W.; Delgado-Friedrichs, O.; O’Keeffe, M.; Yaghi, O.M. Reticular Chemistry: Occurrence and taxonomy of nets and grammar for the design of frameworks. *Acc. Chem. Res.* **2005**, *38*, 176–182.
8. Öhrström, L.; Larsson, K. *Molecule-Based Materials: The Structural Network Approach*; Elsevier: Amsterdam, The Netherlands, 2005.

9. Öhrström, L.; Network and Graph Set Analysis. In *Encyclopedia of Supramolecular Chemistry, Volume 8. Supramolecular Materials Chemistry*; Barbour, L., Ed.; Wiley: Chichester, UK, 2012.
10. Öhrström, L.; O’Keeffe, M. Network topology approach to new allotropes of the group 14 elements. *Z. Krist. Cryst. Mat.* **2013**, *228*, 343–346.
11. Reticular Chemistry Structure Resource. Available online: <http://rcsr.anu.edu.au> (accessed on 30 November 2014).
12. O’Keeffe, M.; Peskov, M.A.; Ramsden, S.; Yaghi, O.M. The Reticular Chemistry Structure Resource (RCSR) Database of, and Symbols for, Crystal Nets. *Acc. Chem. Res.* **2008**, *41*, 1782–1789.
13. O’Keeffe, M.; Yaghi, O.M. Deconstructing the crystal structures of metal-organic frameworks and related materials into their underlying nets. *Chem. Rev.* **2011**, *112*, 675–702.
14. SYSTRE 1.2. Available online: <http://gavrog.org/Systre-Help.html> (accessed on 30 November 2013).
15. Blatov, V.A.; Shevchenko, A.P.; Proserpio, D.M. Ac.Pavlov St. 1, 443011 Samara, Russia. Available online: <http://www.topos.ssu.samara.ru/topos40.html> (accessed on 30 November 2014); <http://topospro.com> (accessed on 30 November 2014).
16. Blatov, V.A.; Shevchenko, A.P.; Proserpio, D.M. Applied Topological Analysis of Crystal Structures with the Program Package ToposPro. *Cryst. Growth Des.* **2014**, *14*, 3576–3586.
17. El-Kaderi, H.M.; Hunt, J.R.; Mendoza-Cortes, J.L.; Cote, A.P.; Taylor, R.E.; O’Keeffe, M.; Yaghi, O.M. Designed synthesis of 3D covalent organic frameworks. *Science* **2007**, *316*, 268–272.
18. In this article I use the familiar term “ring” without further definition. However, one should note that more strictly a ring is defined as a cycle that is not the sum of two smaller cycles, so that some rings we see in these networks are cycles rather than rings.
19. Blatov, V.A.; O’Keeffe, M.; Proserpio, D.M. Vertex-, face-, point-, Schläfli-, and Delaney-symbols in nets, polyhedra and tilings: Recommended terminology. *CrystEngComm* **2010**, *12*, 44–48.
20. Németh, P.; Garvie, L.A.J.; Aoki, T.; Dubrovinskaia, N.; Dubrovinsky, L.; Buseck, P.R. Lonsdaleite is faulted and twinned cubic diamond and does not exist as a discrete material. *Nat. Commun.* **2014**, *5*, doi:10.1038/ncomms6447.
21. Li, M.; Li, D.; O’Keeffe, M.; Yaghi, O.M., Topological Analysis of Metal-Organic Frameworks with Polytopic Linkers and/or Multiple Building Units and the Minimal Transitivity Principle. *Chem. Rev.* **2014**, *114*, 1343–1370.
22. O’Keeffe, M. Nets, tiles, and metal-organic frameworks. *APL Mater.* **2014**, doi:10.1063/1.4901292.
23. Delgado-Friedrichs, O.; Dress, A.W.M.; Huson, D.H.; Klinowski, J.; Mackay, A.L. Systematic enumeration of crystalline networks. *Nature* **1999**, *400*, 644–647.
24. Bonneau, C.; Delgado-Friedrichs, O.; O’Keeffe, M.; Yaghi, O.M. Three-periodic nets and tilings: Minimal nets. *Acta Cryst. A* **2004**, *60*, 517–520.
25. Delgado-Friedrichs, O.; O’Keeffe, M.; Yaghi, O.M. Three-periodic nets and tilings: Regular and quasiregular nets. *Acta Cryst. A* **2003**, *59*, 22–27.
26. Delgado-Friedrichs, O.; O’Keeffe, M.; Yaghi, O.M. Three-periodic nets and tilings: Semiregular nets. *Acta Cryst. A* **2003**, *59*, 515–525.
27. Delgado-Friedrichs, O.; O’Keeffe, M.; Yaghi, O.M. The CdSO₄, rutile, cooperite and quartz dual nets: Interpenetration and catenation. *Solid State Sci.* **2003**, *5*, 73–78.
28. Kanda, S.; Saito, Y. Synthesis of co-ordination compounds of high molecular weight. *Bull. Chem. Soc. Jpn.* **1957**, *30*, 192–193.

29. Batten, S.R. Topology of Interpenetration. *CrystEngComm* **2001**, *3*, 67–72.
30. Batten, S.R.; Robson, R. Interpenetrating nets: Ordered, periodic entanglement. *Angew. Chem. Int. Ed.* **1998**, *37*, 1461–1494.
31. Blatov, V.A.; Carlucci, L.; Giani, G.; Proserpio, D.M. Interpenetrating metal-organic and inorganic 3D network: A computer-aided systematic investigation. Part I. Analysis of the Cambridge structural Database. *CrystEngComm* **2004**, *6*, 377–395.
32. Carlucci, L.; Ciani, G.; Proserpio, D.M. Polycatenation, polythreading and polyknotting in coordination network chemistry. *Coord. Chem. Rev.* **2003**, *246*, 247–289.
33. Mitina, T.G.; Blatov, V.A. Topology of 2-Periodic Coordination Networks: Toward Expert Systems in Crystal Design. *Cryst. Growth Des.* **2013**, *13*, 1655–1664.
34. Carlucci, L.; Ciani, G.; Proserpio, D.M.; Mitina, T.G.; Blatov, V.A. Entangled Two-Dimensional Coordination Networks: A General Survey. *Chem. Rev.* **2014**, *114*, 7557–7580.
35. Karmakar, A.; Oliver, C.L.; Roy, S.; Öhrström, L. The synthesis, structure, topology and catalytic application of a novel cubane-based copper(II) metal-organic framework derived from a flexible amido tripodal acid. *Dalton Trans.* **2015**, doi:10.1039/c4dt03087g.

© 2015 by the author; licensee MDPI, Basel, Switzerland. This article is an open access article distributed under the terms and conditions of the Creative Commons Attribution license (<http://creativecommons.org/licenses/by/4.0/>).